



# **PRODUCT RANGE**

ATABEY CONCRETE PUMPING AND PLACING SOLUTIONS







#### **Contents**

# **Concrete Pumps**

Scorpion Series



CP Series

p. 9

p. 5



### **Concrete Distributors**

B Series

p. 13



M Series

p. 19



**BW Series** 

p. 23



**PS Series** 

p. 27



Alcanzador Series

p. 30





# **Atabey Construction Equipment**

Concrete is the main requirement for building new and modern cities, satellite cities, hydroelectric projects, bridges, tunnels, road and art constructions. A lot of equipment are used from the preparation of the concrete up to placing it to the final point and it is extremely important to find the best solution without disturbing the concrete.

Based on these requirements, as Atabey Construction Equipment, we produce the best solutions for pumping the concrete and placing it to the final point with our advance production technology and facilities, energetic production and operational team.

By making the customer our number one priority after the sale we enjoy the highest repeated sales of any manufacturer of pumping equipment. Hard work, determination and a commitment to quality...

By offering ATABEY's leading-edge technology and reliable service, we have been striving to satisfy our customers with 15 years of experience. And it's these customers that we thank for allowing us to be a part of many successful and challenging projects.

It is our goal to help you achieve increased productivity through reliable, efficient machines that demonstrate value to your business both today and tomorrow.



# **Scorpion Series**





# **Unique in the World!**

The Scorpion concrete pump with hydraulic placing boom is often preferred for hydroelectric projects, bridges, tunnels, road and art constructions, industrial construction, depot-hangar constructions and dam projects. Generates maximum saving in time and money with the pumping feature that turns the maximum diesel power into hydraulic pressure.

One of the most important advantages of Scorpion is the efficient use of "boom reach". Thanks to its compact structure and 4x4 traction, Scorpion can get closer to the construction site, therefore the entire boom length can be used for access.

Easily moved in construction sites by the remote control system and no need for crane to load to a truck for long distance transportation. Also all hydraulic system iscontrolled from the control panel when the remote control unit is not used.

The 4x4 propulsion system is very useful when the terrain conditions are roughon sites and the unit needs to travel in narrow streets to get to the final concrete placing point.

#### **Unique Design**

The whole idea of "stationary concrete pump with 4 x 4 traction system" is most affordable and practical solution when the ready mix concrete system is at a distance from the job-site and the available ready-mixed concrete is costly.

Wireless Remote Control System

### Concrete Pumps / Scorpion Series





**4X4 Propulsion System** 

Closest And Perfect Positioning To The Application Area

It Facilitates Pouring Concrete
In Places Where Tunnel
Villa And Land Conditions Are Difficult





### Concrete Pumps / Scorpion Series




We Are Pouring The Concrete of Four Continents From Asia to Africa, from America to Europe...







# **CP Series**





# **Stationary Concrete Pumps**

All Atabey Concrete Pumps are designed by our own engineers. The diesel engines (Kubota-Perkins-Cummins) and the hydraulic pump (Japanese Kawasaki) with variable flow that we use for our concrete pumps are leading brands in the international market.

The hydraulic pump with variable flow provides higher pressure when the concrete pipe line is blocked and returns back to normal pressure when the blockage is opened. With the Central Greasing System, the equipment can be greased up regularly by the operator. And also with option of Automatic Greasing System, the equipment is greased constantly by the automatic system and this solves the problem of equipment not getting greased up regularly.

This dramatically reduces the time and money loss, caused by operator error. The ware parts used on our equipment are all simple and easily obtainable in the international markets.

Nowadays, multi-function processors are available and they are beginning to be used in construction machinery. But Atabey Construction Equipment does not change the simple ways of using the equipment and stays as "User Friendly Equipment".

#### **Concrete Pumps /** CP Series





Electro hydraulic control elements are designed and installed for easy access and replacement when necessary to change the parts. Also all the electrical parts are easily accessible by opening the control panel lids. Users continue their work quickly on simple faults by changing the necessary part easier rather than changing the integrated unit.



Concrete Pumping at 175 m Height




#### **Economical Solution For;**

- Hire-Rise Buildings
- Long Distance Constructions
- Tunnel Constructions
- Routes




# Concrete Pumps / CP Series





# **B Series**





# **Ultra Light!**

Ultra light design hydraulic placing booms are made of High Strength Steel which provides long life, light weight and practical use. Distribution area / weight-feet clearance rates are unbeatable. Optimization in the design is to maximize the practicability. Therefore the users describe the equipment as "job-site friendly equipment".

Twin Drive enables users to alter the power source. In case of electric cut-off, concrete placing can continue without interruptions and short term works can be finished practically. Cost, time and performance gain is achieved at serious levels in construction sites.

#### **Boom Construction**

Produced from special quality steel with high strength, flexibility and suitability for welding. It is light, strong and long durability...

#### Split Frame (Detachable Boom Unit)

Simplified split system makes it possible to detach the boom unit easily. When the crane capacity is limited the detachable boom and chassis can be lifted and moved separately.

#### Remote Control System

#### 4-Wheel Carriage Options

- With or without traction
- Hydraulic outriggers
- Remote control for self-travel & steering





12 Meters 4x4 Walking Hydraulic Distributor



Striker: New Product Compact Design





#### Concrete Distributors / B Series

#### **Elevation Tower Options**





Short-Outriggers with Ballast Weights (Freestanding)



Standart Outriggers (Freestanding)



Tower Base Anchored to Deck (Anchored)

#### Camlica TV Tower Project







The People's Salvation Cathedral is an Orthodox cathedral under construction in Bucharest that is meant to become the patriarchal cathedral of the Romanian Orthodox Church. It is the tallest and largest Orthodox church in the world by volume.



The People's Salvation Cathedral

### Concrete Distributors / B Series




Antalya Expo Tower Project





Eyiste Viaduct Project





B15 on TW14 Elevation Tower (India)



### Concrete Distributors / B Series






B Series: Used In High-Rise Buildings, Tunnel And Bridge Construction



# **M Series**





### **Optimum Design**

Optimum design hydraulic placing booms are made of High Strength Steel which provides long life, light weight and practical use. Distribution area / weight-feet clearance rates are unbeatable. Optimization in the design is to maximize the practicability. Therefore the users describe the equipment as "site friendly equipment".

Twin Drive enables users to alter the power source. In case of electric cut-off concrete placing can continue without interruptions and short term works can be finished practically. Cost, time and performance gain is achieved at serious levels in construction sites.

#### **Boom Construction**

Produced from special quality steel with high strength, flexibility and suitability for welding. It is light, strong and long durability...

#### Split Frame (Detachable Boom Unit)

Simplified split system makes it possible to detach the boom unit easily. When the crane capacity is limited the detachable boom and chassis can be lifted and moved separately.

32 Meters 4 Boom Climbing Type Concrete Distributors






# Concrete Distributors / M Series





# **BW Series**





# Converts Your "Stationary Pump" to "Mobile Pump"!

#### **BW 21**

- Easily Transported, Thanks to The Modular Structure with (Optional)
- Remote Control System
- Option of Diesel, Petrol or Electric Engines
- The Unique 4-Wheel Driven Hydraulic Placing Boom in The World!
- Hydrostatic 4-Wheel Drive!

#### **BW 24**

- There is a Wireless Remote Control
- Diesel Engine
- Without Ballast








BW Series: 4x4 Mobile Concrete Distributor, Closer to Perfect Mold



# Concrete Distributors / BW Series



# **PS Series**





# **Maximum Conformity to Application Place**

- With 360° Slew Motion
- Hydraulic Boom Activated With Lift Cylinders
- Hydraulic Cylinder Activated With Hydraulic Manual Pump
- 4 Trolley Wheels For Easier Transport
- Folding Outriggers With Mechanical Jacks For Maximum Conformity to Application Place




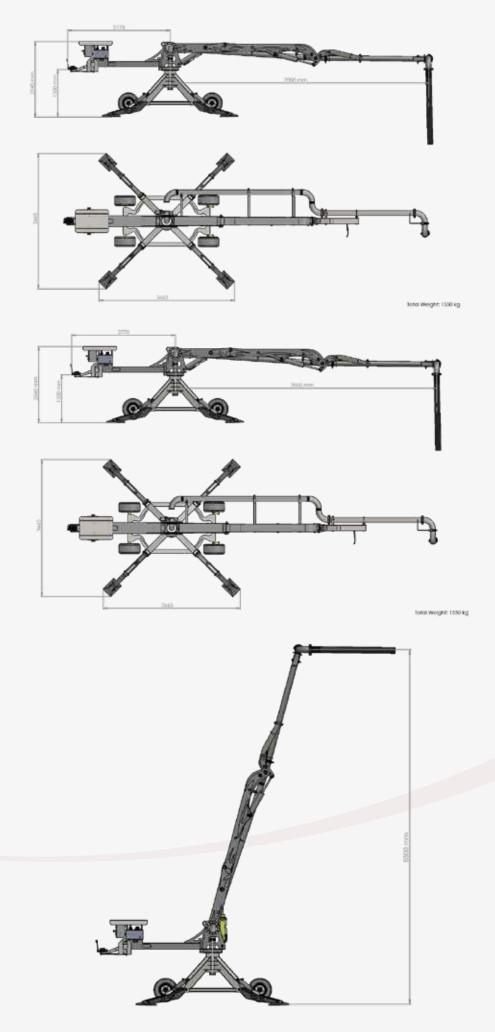
# Concrete Distributors / PS Series



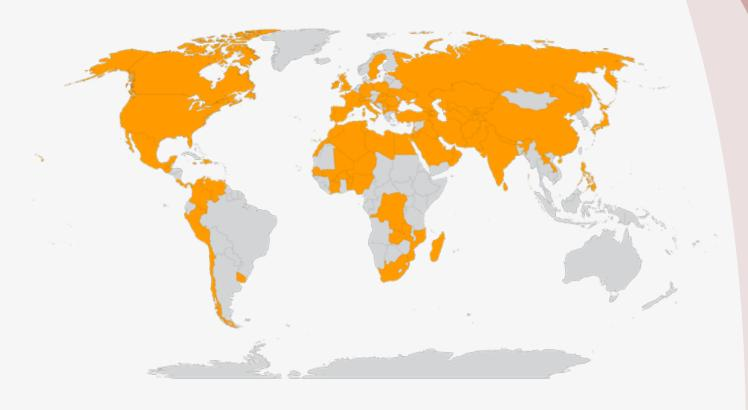


# **Alcanzador Series**





# Atabey; Common language of concrete placer's in more than 80 countries







/atabeyconstructionequipment



atabey construction equipment



#### ATABEY CONSTRUCTION EQUIPMENT

Address: Keresteciler San. Sit. 4. Cad. No: 39 Kahramankazan / Ankara - TURKEY Phone: +90 312 441 11 33 Fax: +90 312 441 58 88 www.atabeymakina.com sales@atabeymakina.com

